Children's Developmental Health, Policies and Practices

Leah C. Hibel University of California, Davis

Childhood as a time of sensitivity

- Humans are born especially helpless and immature compared to almost all similar sized species
- We have a protracted childhood where we continue to rely on caregivers
- Early childhood is a sensitive period which is critical in shaping brain structure and function



Experience builds brains

- The brain doubles in size in the first year, and by age three it has reached 80 percent of its adult volume.
- Hormone and immune systems are also immature



 Newborn
 I Month
 9 Months
 2 Years
 Adult

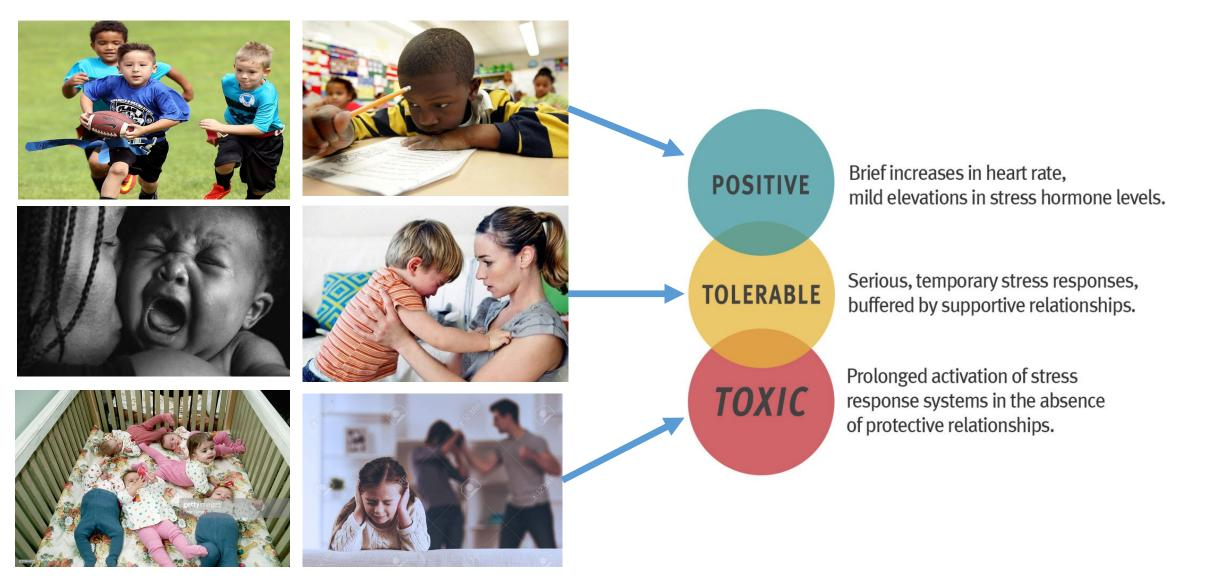
Credit: Corel, 1975

Credit: Alex Grey

Supportive, nurturing caregivers are the key to healthy development

- The primary context of child development is the parent child relationship. Develops the ability to hand stress.
- Caregivers don't have to be perfect.
- Some stress is even good.

Tolerable vs Toxic stress



Tolerable vs toxic stress

- A supportive and caring adult has the potential to
 - Calm and reduce the stress response
 - Instill the belief that the child is competent and capable
 - Teach life long problem solving strategies and coping skills



- Stress with out an adult buffer has the potential to
 - Leave children defenseless to threat
 - Active a continuous stress response and "high alert"
 - Instill learned helplessness and poor coping skills

Consequences of toxic stress

- Toxic stress places individuals at risk for developing a host of negative outcomes
 - Health (depression, cardiovascular disease, obesity...)
 - Behaviors (smoking, drug and alcohol abuse...)
 - Life Potential (graduation rates, academic achievement...)



TECHNICAL REPORT

The Lifelong Effects of Early Childhood Adversity and Toxic Stress

abstract



Advances in fields of inquiry as diverse as neuroscience, molecular biology, genomics, developmental psychology, epidemiology, sociology, and economics are catalyzing an important paradidm shift in our un-

Jack P. Shonkoff, MD, Andrew S. Garner, MD, PhD, and THE COMMITTEE ON PSYCHOSOCIAL ASPECTS OF CHILD AND FAMILY HEALTH, COMMITTEE ON EARLY CHILDHOOD, ADOPTION, AND DEPENDENT CARE, AND SECTION ON DEVELOPMENTAL AND BEHAVIORAL PEDIATRICS The Science of Early Life Toxic Stress for Pediatric Practice and Advocacy

AUTHORS: Sara B. Johnson, PhD, MPH,^{a,b} Anne W. Riley, PhD, MS,^a Douglas A. Granger, PhD,^{b,c} and Jenna Riis, MHS^b

^aDepartment of Pediatrics, Johns Hopkins School of Medicine, Baltimore, Maryland; ^bDepartment of Population, Family & Reproductive Health, Johns Hopkins Bloomberg School of Public Health, Baltimore, Maryland; and ^cDepartment of Acute and Chronic Care, Center for Interdisciplinary Salivary Bioscience Research, Johns Hopkins School of Nursing, Baltimore, Maryland

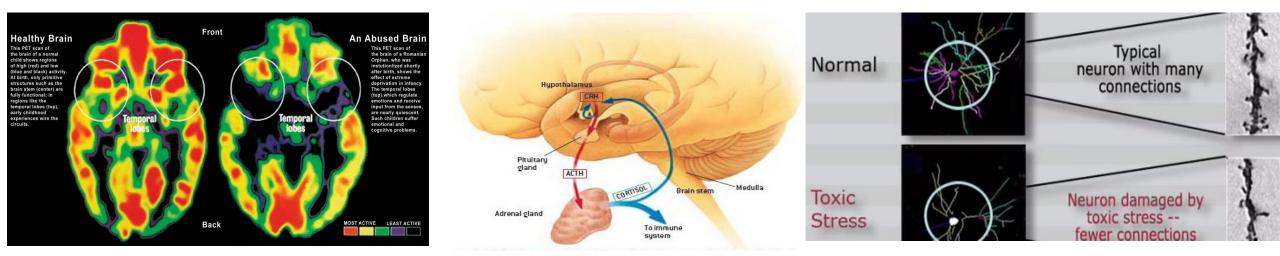
abstract

Young children who experience toxic stress are at high risk for a number of health outcomes in adulthood, including cardiovascular disease, cancers, asthma, and depression. The American Academy of Pediatrics has recently called on pediatricians, informed by research from molecular biology, genomics, immunology, and neuroscience, to

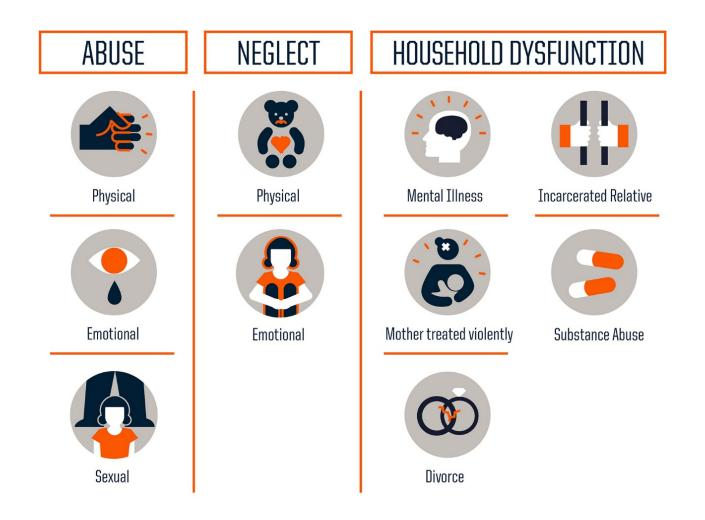
STATE-OF-THE-ART REVIEW ARTICLE

Stress physiology and neural plasticity as the pathway

- Brain connections develop to meet the needs of the challenges at hand
 - Primed for threat
- Same for stress responsive physiological systems such as the HPA axis (cortisol)
 - Neurotoxicity (stress makes you stupid)
 - Cardiovascular disease, cellular aging, metabolic disease, psychopathology
 - Up regulation through reduced regulatory feedback, or stress sensitization



Connecting toxic stress to Adverse Childhood Experiences (ACES)



Limitations of ACES

- Preventing adversity is not the same as supporting nurturing relationships and environments.
- Not all ACES are created equal
- Severity, frequency, and timing will be deeply tied to outcomes
- ACES are not the mechanism. Intervention on the ACE, may not create the desired outcome if the underlying mechanisms are not also impacted

Research into action



- Preventions must target at risk populations, before birth. Stop the adversity before it happens, and before biological mechanisms are set into action.
- Invest in the first 3-5 years when brains are most susceptible to experience. Support nurturing relationships.
- Understanding the mechanisms from early adversity to later health and wellbeing allows us to target interventions toward those specific brain and physiological pathways.